



## **Riverwell Watford**

Billing and payment services for heating  $\mathcal{E}$  hot water

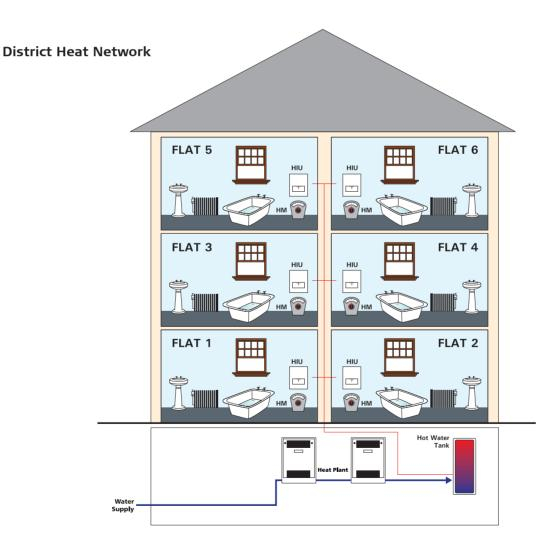
All you need to know



#### Introduction

Welcome to Riverwell Watford.

Your new home is served by a low carbon heating and hot water district heat network which is generated in a communal plant room, powered by gas boilers. Your heating system is robust, reliable and controllable. You can control the heat level through your thermostat and heating controls in the same way as if you had an individual gas boiler in your property. Your hot water is provided on demand and you only pay for what you use.



1



## What is a District Heat Network?

Rather than have an individual gas boiler in every home, a district heat network uses a centralised communal boiler to provide heat for a whole development or for several homes in a development.

The centralised boiler is usually located in a basement or external plant room. Your heat supplier Woodlands Watford Management Company Limited, manages the bulk energy supply to the plant room at your development. The communal boiler turns the energy into hot water and pumps it via an infrastructure of pipes around your development, passing through a heat exchanger or HIU (Hydraulic Interface Unit) at each property.

This heat exchanger or HIU (Hydraulic Interface Unit) brings the heating and hot water into your home.

Insite has installed a smart valve in your home which links your payments to your access to heating and hot water. As long as your account is in credit, the valve will remain open and you will have access to heating and hot water. If your account runs out of credit, the valve will close. Once you make a top-up payment, it will open again.

All of this happens remotely thanks to our smart internet technology.

The amount you pay for your heating and hot water will depend on the amount you use. You will also be charged a daily standing charge which is a fixed charge per day for your connection to the district heat network. This daily standing charge is payable regardless of whether you consume any heating or hot water, as if you had a direct connection to an energy supplier.

You can find out more about how your tariff and daily standing charge are calculated and when they are updated in the "Understanding Your Heat Charges" information guide.



#### Insite and You

Insite is a metering and billing agent for many district heat network suppliers around the UK. We work on behalf of the heat suppliers such as Woodlands Watford Management Company Limited to provide metering and payment services to their residents.

Insite has been appointed by your heat supplier Woodlands Watford Management Company Limited to manage your "Flexi Pay" payment system. Customer Services Helpline 0208 068 0938.

We don't supply the energy used to provide the heating or hot water, nor do we install or maintain the heat network at your development or for your home.

Insite is not able to help with the heaters nor taps inside your home. We are also not able to help you with the maintenance of the heating system or plumbing within the property.

The electricity or water supply to your property is not supplied by Insite. You should contact your suppliers directly for any queries.

Your water is supplied by Affinity Water. Your electricity is supplied by EON.

For maintenance queries within your 2year warranty, please contact Watford Riverwell Customer Relations 023 8202 6459 / kiercustomercare@maintenancedesk.co.uk as Insite will not be able to help you with this. For maintenance queries outside of your 2year warranty, please contact your property manager,

## Contacting us

If you have a query regarding your "Flexi Pay" system, are moving into or out of the property or if you have any other issue relating to paying for your heat, you can call our Customer Service helpline on 0208 068 0938.

Our opening hours are 0900-1700, Monday to Friday.

You can also email us at customerservice@insite-energy.co.uk. Your email will be read during office hours.

3

Please note phone calls to Insite will be charged at your local network rate.



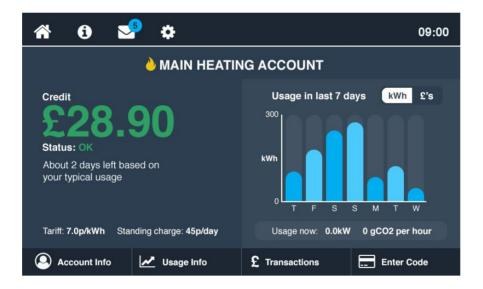
## About your "Flexi Pay" system

Woodlands Watford Management Company Limited has chosen the Guru Hub for your home. The Guru Hub is a smart energy meter and heating and hot water controller, all in one. It is a popular metering solution which is linked to our "Flexi Pay" payment system. Your Guru Hub enables you to easily monitor your use of heating and hot water and also the payments you make.

The Guru Hub is connected to Insite's payment system via the internet, so it always knows how much credit you've purchased.

Reading the "Flexi Pay" display panel.

Below is an image of the main screen display: This displays your balance, your emergency credit limit, your kWh (unit) charge, your daily standing charge, your kWh and Carbon Dioxide usage.





#### **Credit Low**

The image below shows the 'low credit' display screen. When your credit runs low, this message will display reminding you to make a top up payment. If you are unable to top up immediately you can activate your emergency credit.

To activate your emergency credit press the "Activate Emergency Credit" button as illustrated below.

	🦻 🔅	09:00
	è MAIN HEATI	NG ACCOUNT
Credit <b>23.9</b> Status: Credit Low Less than 1 day lef your typical usage Activate emerge	t based on	Usage in last 7 days KWh £'s
Tariff: <b>7.0p/kWh</b> St	anding charge: 45p/day	Usage now: 0.0kW 0 gCO2 per hour
Account Info	Usage Info	£ Transactions Enter Code

#### **Emergency Credit**

When the emergency credit is activated, your display screen will confirm this by displaying "Using Emergency credit". It will also display how much emergency credit you have available. Please note that emergency credit is for emergencies only. If you have activated your emergency credit you must then top up as your supply will be disconnected once the allowance has been used up.

The amount of Emergency Credit available to you is determined by your heat supplier.

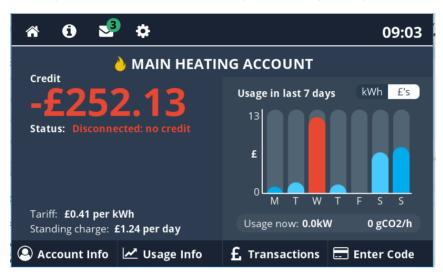
A 0 😒 🌣	09:00
🍐 MAIN HEATIN	IG ACCOUNT
Credit <b>-23.900</b> Status: Emergency credit in use. C1.10 remaining, top up your credit. Less than 1 day left based on your typical usage	Usage in last 7 days kWh £'s
Tariff: 7.0p/kWh Standing charge: 45p/day	Usage now: 0.0kW 0 gCO2 per hour
🙆 Account Info 🛛 🛃 Usage Info	£ Transactions Enter Code



#### Disconnected

If your emergency credit reaches zero (-£0.00), your smart valve will close and your supply will be disconnected. You must make a top up payment in order to restore your supply. Please note you must be in positive credit in order to reactivate your access to heating and hot water.

Please note that your daily standing change will continue to deduct daily, even if your heating and hot water supply has been disconnected or if you are away from your home.

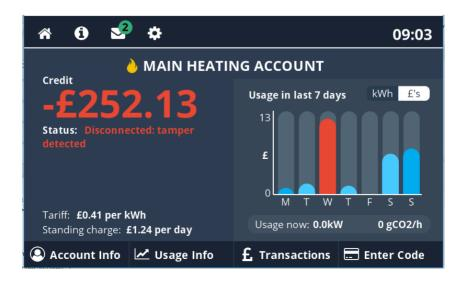


#### **Tamper Alarm Customer**

If your Guru Hub is tampered with, your supply will immediately be disconnected and the message 'Your supply is disconnected due to a TAMPER ALARM' will be displayed.

If this message is displayed call our Customer Service helpline on 0208 068 0938.

Please note that your heat supplier is likely to charge you a call out fee if your unit has been tampered with.





#### **Messages from Insite**

We may need to send you messages from time to time, if so the message will be displayed on the screen. Simply click "OK" to clear the message.

<b>^</b>	0	<b>*</b>	09:00
	Date received	Message	
		The fault with the boilers has been fixed	
	1 Apr 2017   13:00	Want to save energy? Watch our latest video	😔 🗶
	30 Mar 2017   13:	Tariff change: Your new heating tariff is now	🔶 🗶
	15 Mar 2017   17:	) Tariff change: Your new heating tariff is now	🔶 🗶
	1 Feb 2017   09:0	Welcome to your new home. We are pleased	😔 🗶

MESSAGE RECEIVED: TODAY   09:30
The fault with the boilers has been fixed. Please contact us again if you experience any further problems. A member of the team will contact within 24 hours to check you are satisfied with the service and to ensure the problem has been fixed.
Delete this message or Close window



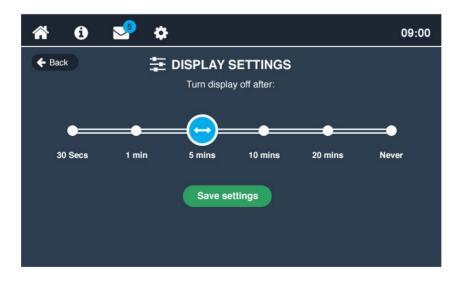
#### Usage

The Usage screen displays your kWh usage. This is the actual amount of heat you have consumed.

*	i	<b>_</b>	\$			09:00
		<b>~</b>	YOUR USA	GE INFORM#	ATION	
			Usage	Unit charges	Standing charges	
	Last 24 hours		10 kWh	£8.42	£5.00	
3	Last 30 days		1000 kWh	£84.20	£10.00	
	Last 12	months	4300 kWh	£420.86	£120.00	
0.57						
۵ 🝳	ccount Inf	o 💆	Usage Info	£ Transaction	ons 📃 Ente	r Code

#### Display

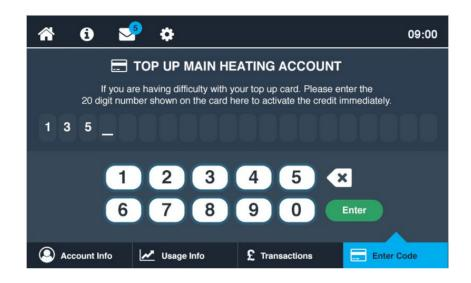
You can adjust the time your display screen stays on before it automatically dims by simply scrolling down and pressing the desired time.





#### Making top up payments

Whenever you top up your "Flexi Pay" system, your Guru Hub will be credited remotely. If for any reason there is a significant delay in the credit reaching your hub remotely, you can enter it manually. Simply key in the 20 digit number which can be found on your PayPoint, SMS, email receipt or given verbally to you if you top up over the phone.



## Where is my "Flexi Pay" Unit?

Your "Flexi Pay" Guru Hub is located in your hallway.



## How do I make payments?

The following payment options are available to you:

- **Auto Payment** (similar to paying by Direct Debit or where a low balance automatically triggers a top up payment from your account)
- Online
- Phone
- SMS/text
- At a PayPoint location

FIRSTLY, YOU WILL NEED TO SET UP AN ACCOUNT WITH YOUR DETAILS.



## How to set up your payment account

Log onto www.pay.insite-energy.co.uk

- Click on Your Account
- Click on Register
- Enter a user name
  - Use something simple and easy to remember.
- Enter a password
  - Try to use a mixture of letters and numbers or three separate unrelated words.
- Confirm password
- Enter your Account Number
  - Your account number is the 19 digit number which can be found on your heat payment card.
- Insert your title
- Enter your first name
- Enter your last name
- Enter your phone number
  - Please remember to include your area code.
- Enter your mobile number
  - Remember, we need your mobile number if you would like to top up via SMS.
- Enter the 1<sup>st</sup> line of your address
  - Flat/house number, street number and street name.
- Enter the 2<sup>nd</sup> line of your address
  - Town
- Enter the 3<sup>rd</sup> line of your address
  - City
- Enter Region
  - Country
- Enter your post code
- Enter your email address
- Enter your email address again
- Enter the security words
- Click on Register

Now please check your email. We will send you an email to verify that we have the correct email address.

Follow the instructions on the email by clicking in the highlighted link to register your credit/debit card.



#### How to register your credit or debit card online

## Please note this is required if you would like to use our SMS service or the Auto payment facility.

To save typing in your billing address and credit card details each time you want to top up, you can opt to securely register your card details with us.

Log onto www.pay.insite-energy.co.uk

- Go to Your Account
- Click on make payment
- Select the amount you wish to pay by clicking on the arrow to the right of the word "Amount" then Click on the desired amount
- Enter your billing address details (the address where your credit/debit card is registered)
  - Enter your Name
  - Enter your Company (If applicable)
  - Enter your Street Name
  - Enter your Area
  - Enter your City
  - Enter your Region
  - Enter your Post Code
- Enter your credit/debit card details
  - Select your card type by clicking on the arrow to the right of Card Type, Click on your selected card type
  - Enter the long card number (the 16 digit number on the front of the card)
  - Enter the name on the card
  - Enter the Issue number (if shown)
  - Enter the start date
    - Click on the arrow to the right of the month and Click on the selected month, and Click on the arrow to the right of the year and Click on the selected year.
  - Enter the expiry date
    - Click on the arrow to the right of the month and Click on the selected month, and Click on the arrow to the right of the year and Click on the selected year.
  - Enter the security number (the 3 digit number on the back of the card)
  - Click on the enable box to securely save your card details for next time, Click on submit.

You will be sent an email confirming your payment.

If you haven't received the email within 5 minutes then please check your junk mail folder as it may have been diverted there. Please move the email to your inbox to allow the functionality of the link.

**A note about security:** in order to keep payments secure and safe, your card details are saved by Paypoint.net, the payment provider and not by us. Insite only saves a reference code for this transaction, which is checked by Paypoint.net every time you pay.

## Once you have registered your credit/debit card online you can now top up online or register for SMS payments.



### How to top up your credit online

Log onto www.pay.insite-energy.co.uk

- Click on Login
- Enter your username
- Enter your Password
- Click Login
- Go to Your Account
- Click on Make payment
- Select the amount you wish to pay by clicking on the arrow to the right of the word "amount" and click on the desired amount
- Check that the credit card details displayed are correct, then Click "submit"

You will be sent an email confirming your payment.

#### Automatic Payment

The easiest way to pay is to set up your heat payment account to take automatic payments from a registered debit card account.

There are two options for automatic payment available to you:

'Auto Top-up' is triggered when your balance falls below a set limit.

**How this works:** When your balance drops to £10.00 this will be the trigger to automatically take a payment made from your debit account of either £20 or £50.

Regular 'Scheduled Payment' of a set amount, on a set day of each month.

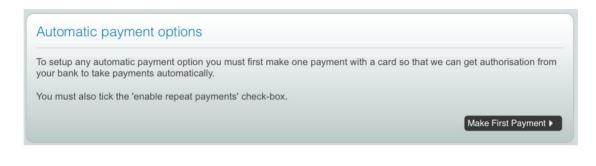
**How this works:** An amount set by you will be taken from your nominated debit card on a day of the month set by you. This may mean that you build up a surplus of credit through the warmer months which then evens out during the colder months. You can of course choose to change the monthly amounts throughout the year, by changing your settings whenever you like via our website www.pay.insite-energy.co.uk.



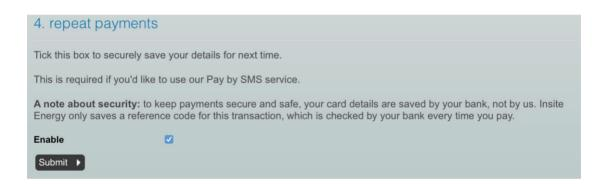
# How to register your debit card for automatic payments

Log onto www.pay.insite-energy.co.uk

To set yourself up if your payment card is not yet registered:



Make sure this box is ticked when making a payment:



Click the options for Set up Auto-Payment or Set up Regular Payment as you prefer:



Pay by SMS
Pay by SMS has not been registered for the number db99db99.
Register for Pay by SMS
Setup Auto-topup
Auto Top-Up your account when the balance falls below a limit.
Setup auto-topup ►
Setup Scheduled Payment
Make a payment to your account on the same day each month.
Setup scheduled payment
Change your password
If you'd like to change your password, that's fine. Please click the Reset Password button below, and we'll email you a link - once you've clicked it, you'll be able to set a new password.
Reset Password

If you have any problems in setting up automatic payment you can call us during the office hours of 0900-1700 Monday to Friday, or send an email to customerservice@insite-energy.co.uk.



## How to register for top up by SMS/text

**Once you have registered your debit/credit card and clicked on the box**, please fill in the details on that page, and *make sure you tick the box* labelled "Allow this payment card to be used for payments via SMS."

#### You will need to ensure that your mobile number is registered.

#### How to register your Mobile Number:

Log onto www.pay.insite-energy.co.uk

- Click on Login
- Enter your username
- Enter your Password
- Click Login
- Go to Your Account
- Under account settings enter your mobile number
- Click Save
- Under Pay by SMS Click Register your mobile number
- You will now be sent a text message with a confirmation code
- Enter the confirmation code in the box titled SMS Confirmation Code
- Click Confirm
- You will now be sent a text message to confirm your mobile phone registration
- You are now ready to top up using SMS

#### How to top up by SMS/text

Send a text to **81234** saying **PAY**, followed by the amount you wish to top-up.

- For example: to top-up credit by £20, send a text to **81234** saying **PAY 20**
- You can make payments of £5 to £150 (in £5 increments).
- Texts are charged at your standard network rate.

Payment will be taken from the credit/debit card you have registered for our Pay by SMS service. Each SMS that you send will only be charged at standard network rates.

#### How to top up your credit via telephone

Please call customer services on 0208 068 0938 during our office hours of 0900-1700 Monday to Friday to make a payment over the phone using your debit or credit card.

#### Please note the maximum amount you can top up in one transaction is £150.00

#### 17 Customer Services Helpline 0208 068 0938

## Making payment at a PayPoint location

You can make a top up payment at any location that displays the PayPoint Logo.

You can add credit using your heat payment card at any PayPoint location and top up with your desired amount. The credit will be remotely credited to your "Flexi Pay" unit.

We will notify you of your nearest PayPoint location in the letter that we send with your heat payment card.

Please look after your card, the replacement cost for a lost or damaged card is £25.00.

#### Can I top up before my credit runs down to zero (-£0.00)?

Yes! You can make payments whenever you like and build up a balance to cover periods when you might be away from your home.

## **Emergency Credit**

If your credit runs out, you can use you emergency credit allowance to keep your heating and hot water working for a little while longer, until you are able to make a top-up payment.

Please note that there is a maximum of £5 emergency credit available to you. The amount of emergency credit used will have to be paid back the next time that you top up.

Emergency credit can only be activated when your meter is at zero (-£0.00) credit or below.

To activate your emergency credit press the "Activate Emergency Credit" button as illustrated on page 6.







## I have just topped up and my heating/hot water isn't working

Firstly, check that you have enough credit and that you have a positive balance (remember that if you have used any emergency credit it will automatically be taken from your next top up payment).

- If you have topped up using PayPoint, please check your receipt to make sure the payment was taken correctly.
- If you have topped up online, please check that you have received a confirmation email and that the information is correct.
- If you have topped up via SMS, please check that you have received a confirmation text message and that the information is correct.
- Check your "Flexi Pay" Guru Hub to see if your credit has been applied. If it hasn't, please manually apply the credit by pressing the Top Up button and entering the 20 digit number which you can find on your Pay Point receipt, email or text confirmation.

## If your heating is not working

- Check that your heating controls are set properly so that your controls are allowing heat into the apartment.
- Check that the Guru Hub is on and working.
- Check that you have sufficient credit and that the unit is not showing a negative (-£0.00) balance.

If your heating is still not working, please call our customer service helpline on 0208 068 0938. or email customerservice@insite-energy.co.uk. Our opening hours are shown on the last page of the brochure.



## If we need to visit your property due to a "Flexi Pay" system problem:

- We offer morning or afternoon appointments for maintenance visits.
- We offer you the option of choosing a password for any appointments we make. This password will be used to identify the person visiting so that you know the person who arrives at your home is indeed one of our employees.

Should you need to contact us regarding an appointment you can contact us on 0208 068 0938 or email us at customerservice@insite-energy.co.uk

#### Customers with additional needs

Woodlands Watford Management Company Limited has provided us with the details of any residents at your development who have additional needs - such as being hard of hearing or visually impaired. Please feel free to let us know if you have additional requirements in communicating with us. We will do our best to help you.

You may wish to nominate another person, such as a carer, friend or relative to contact us on your behalf about your account. Please let us know if you would like this to be set up. We will not share your account and payment details with anyone else unless you explicitly ask us to do so.

Sometimes we may need to visit your home in order to carry out routine maintenance on your Guru Hub. We want you to be sure of the identity of the person visiting your home, therefore for your peace of mind we can quote a password whenever we visit. You can choose your own password and change it whenever you like. All our engineers have photo identification, which they wear at all times.

#### What you can do to help us help you

There are a few things you can do to help avoid any problems:

- Please look after your payment card carefully as you will be charged for any replacements.
- Please allow staff access to read the "Flexi Pay" System or carry out maintenance works if it is required. Our customer service team will arrange this for a time that suits you.
- Please keep appointments made to maintain the "Flexi Pay" system, where access is required to your property. Your heat provider may charge you for any missed appointments.
- Contact us as soon as possible if you think your "Flexi Pay" system is faulty.
- Let us know if you require an interpreter or assistance in your communications with us.
- Do not wilfully damage any part of the heating system within your property or outside your property.
- Keep your PayPoint receipts.



## Quality of Service and Complaint Handling

Customer service is really important to us and we want to ensure that we handle any customer queries or complaints quickly and effectively. We keep a record of telephone calls and waiting times so that we can constantly check and improve our performance.

We will acknowledge your query or complaint on the same working day it is received and we will aim to resolve it within ten working days. If your issue requires liaison with or other parties, this may take longer.

Please let us know if you should want to nominate a third party to speak for you about your account.

#### General Data Protection Regulations (GDPR)

Insite takes your privacy very seriously and will never disclose, share or sell your data without your consent, unless required to do so by law. Insite only retains your data for as long as is necessary and for the purposes specified below. Where you have consented to the Insite providing you with promotional offers and marketing, you are free to withdraw this consent at any time. The purposes and reasons for processing your personal data are detailed below:

Much of Insite's processing will be under the basis of "contractual obligation" in other words we need and use your personal information for providing the services you have requested or have contracted with us. Insite may also collect and store your personal data as part of our legal obligation for business accounting and tax purposes.

Insite may occasionally send you marketing information where it is assessed it would be beneficial to you as a customer and in our interests. Such information will be non-intrusive and is processed on the grounds of legitimate interests.

#### Contacting us for queries, complaints and feedback

We'd like to hear from you if our service does not meet your expectations or if you have received good service that you would like to bring to our attention.

You can email our customer service team at customerservice@insite-energy.co.uk. They will acknowledge receipt of your email and refer your query to the right department or answer it themselves. You can call our customer service team on 0208 068 0938 during our office hours on 0900-1700 Monday to Friday.

You may wish to escalate your query to our Customer Service Manager. Please write to us at:

Customer Service Manager Insite Energy Ltd 8th Floor, Block 2 Elizabeth House 39 York Road London SE1 7NQ

When contacting us, please provide your name and address to help us deal with your query more efficiently.

Please note that we do not have a customer counter service and so we cannot accept payments or investigate queries at our office.



## Contact and information

To learn more about how we can help you call 0208 068 0938 Or email customerservice@insite-energy.co.uk

Insite Energy Ltd 8th Floor, Block 2 Elizabeth House 39 York Road London SE1 7NQ

#### www.insite-energy.co.uk

Printed March 2019